DT8 PUMP

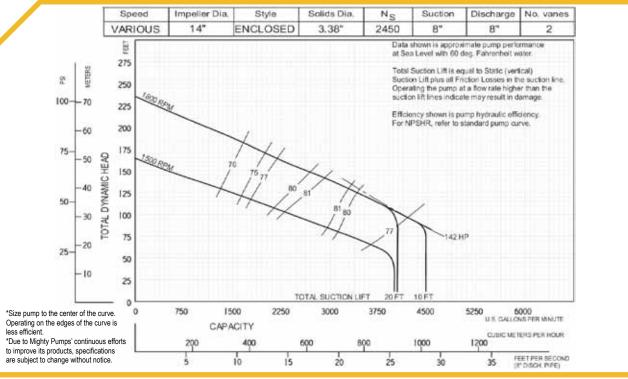
PERFORMANCE

Maximum Outflow	4,500 US gpm (17,034 L/min)
Maximum Head	230 feet (70 m)
Solids Handling	3.38" (86 mm) diameter
BEP with 15' lift	3,100 US gpm @ 136 feet

PUMP FEATURES

- Dewatering Trash (DT) Pumps move large volumes of water
- Variety of pump applications including sewage, liquids, sludge and liquids with solids up to 3.38" (86 mm) in diameter
- Standard engine CAT C4.4 Electronic-142 hp, also available in John Deere JD6068T Electronic- 150 hp
- Stressproof[™] stainless steel shaft with innovative Cycloseal® (Tungsten Carbide vs. Silicon Carbide) that increases the seal life by up to three times that of a typical mechanical seal
- · Oil bath feeds the mechanical seal with cooler oil for continuous dry running
- Steel construction industrial grade, off-road trailer with automatic hydraulic brakes and an internal 99 gallon fuel tank; exempt from TDG legislation
- Protective Quiet Container is easily removable and reduces sound down to 70 dB at 28ft away
- · Automatic priming system that sucks air and liquid at the same time. Primes and re-primes completely unattended
- Priming system built with in-line 1/4 turn isolation valve for flooded suction applications
- Auto-Start/Stop Float Control
- At its Best Efficiency Point this pump is 81% efficient, which reduces energy costs compared to other pumps
- Heavy duty, massive pump shafts, purposely built for industrial applications
- Optional remote monitoring with live updates that include: pump's global position, discharge pressure, engine data and maintenance log
- Warranted by Mighty Pumps, Cornell and CAT/John Deere- 2 year, 2,000 hour warranty

PERFORMANCE CURVE





Phone: 1-877-898-3494 Email: sales@mightypumps.com www.mightypumps.com





DT8 PUMP

SPECIFICATIONS

Engine

Pump End Mounting Sound Attenuation

Fuel Tank Capacity Fuel Consumption (1,800 rpm) 6.5 US gal/hr Run Time* (1,800 rpm) Maximum Operating Speed Max Case Pressure **Max Fluid Temperature Suction Inlet Size** Discharge Outlet Size *one tank of fuel

CAT C4.4 Electronic-142 hp continuous or John Deere JD6068T Electronic- 150 hp Cornell 8NNT Trailer Quiet Container / Residential Muffler 99 US gallons (375 L) 15 hours 1,800 rpm 150 psi (1,034 kPa) 180°F (82°C) 8" 150 lb Flange 8" 150 lb Flange

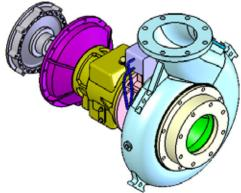
PUMP MATERIALS

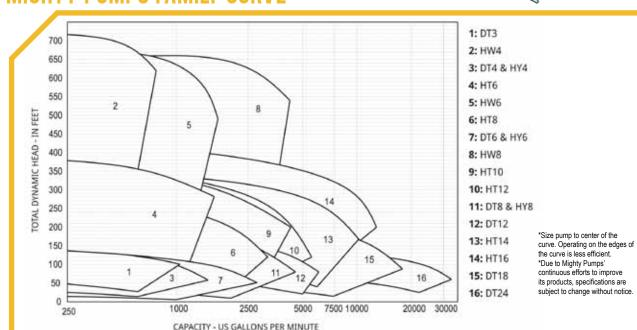
Volute	ASTM A48 Cast Iron
Wear Rings	ASTM A48 Cast Iron
Backplate	ASTM A48 Cast Iron
Impeller	ASTM A48 Cast Iron
Frame	ASTM A48 Cast Iron
Trailer	CSA G40.21 350W Steel
Shaft	Stress Proof SAE 1144 Steel
Shaft Seal	Tungsten Carbide vs. Silicon Carbide
Engine Bracket	ASTM A48 Cast Iron
Skid	CSA G40.21 44W Steel

DIMENSIONS

Height	92" (2,337 mm)
Width	72" (1,829 mm)
Length	141" (3,581 mm)
Weight (Wet)	5,250 lb (2,381 kg)

CORNELL 8NNT







Phone: 1-877-898-3494 Email: sales@mightypumps.com www.mightypumps.com



MIGHTY PUMPS FAMILY CURVE